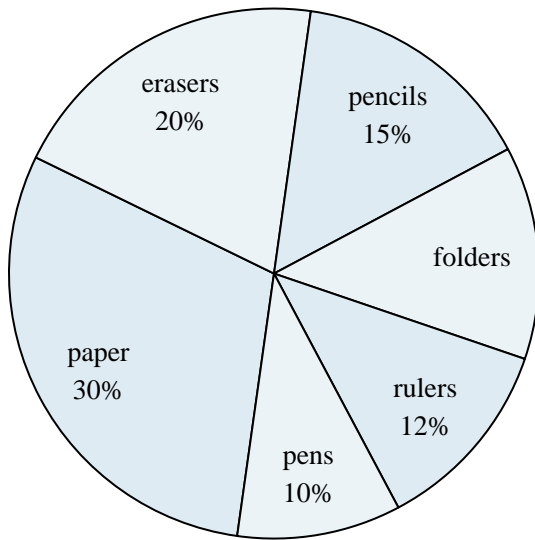
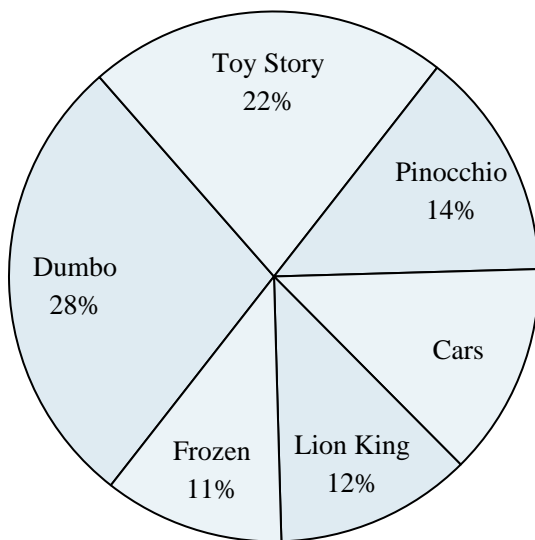




Use the graph to solve.

School Store Sales

- 1) What is the combined amount of erasers and pens sold?
- 2) What percent of the sales were pencils?
- 3) Which two products accounted for about half the sales?
- 4) Which product sold the best?
- 5) Which product sold the worst?

Favorite Disney Movie

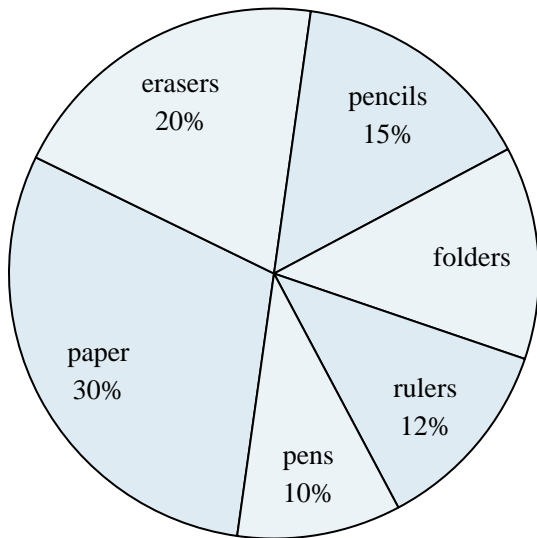
- 6) Which movie was the least popular?
- 7) What percent of people said either Frozen or Cars was their favorite?
- 8) Which movie was the most popular?
- 9) What percent of people said Lion King was their favorite?
- 10) Which two movies did about half the people say was their favorite?

Answers

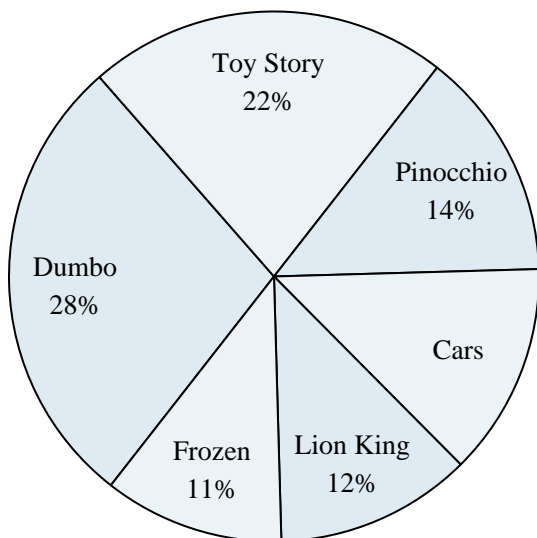
1. _____
2. _____
3. _____
4. _____
5. _____
6. _____
7. _____
8. _____
9. _____
10. _____



Use the graph to solve.

School Store Sales

- 1) What is the combined amount of erasers and pens sold?
- 2) What percent of the sales were pencils?
- 3) Which two products accounted for about half the sales?
- 4) Which product sold the best?
- 5) Which product sold the worst?

Favorite Disney Movie

- 6) Which movie was the least popular?
- 7) What percent of people said either Frozen or Cars was their favorite?
- 8) Which movie was the most popular?
- 9) What percent of people said Lion King was their favorite?
- 10) Which two movies did about half the people say was their favorite?

Answers

1. **30%**
2. **15%**
3. **paper & erasers**
4. **paper**
5. **pens**
6. **Frozen**
7. **24%**
8. **Dumbo**
9. **12%**
10. **Dumbo & Toy Story**